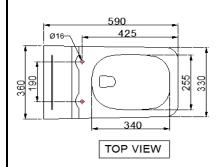
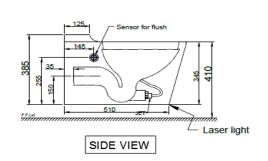
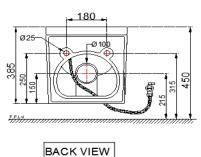
jaquar.com Document No. SNW/ARS/25/961NBIUFSMTL











## CARE AND CLEANING GUIDELINES

¬ Vitreous china sanitary ware products are fragile in nature and need to be handled with care (to avoid personal injury) at all times during its storage, handling, installation and use

- $\neg$  The product is heavy and it is recommended that two persons hold it while it is being fixed.
- ¬ Carefully inspect the new product for damage before installation. Recommended to inspect the sanitaryware with wooden Hammer.
- ¬ Risk of product damage. Over tightening may cause breakage or chipping of vitreous china. Recommended to use hard rubber & nylon spacer in between ceramic & metal fixtures.
- ¬ Risk of external leakage. Do not lift or rock the bowl after placement.
- $\neg$  Always test your cleaning solution on an inconspicuous area on the product before applying it to the entire surface.
- $\neg$  Do not allow cleaners to sit or soak on the product.
- Use a soft, dampened sponge or cloth to clean. Never use abrasive material like a bristle brush or scouring pad.
- ¬ Wipe surfaces clean and rinse completely with water immediately after applying cleaners.
- Clean Chrome, stainless steel surfaces once a week. Do not use cleaners containing chloride on chrome, stainless steel. If used, rinse the surface immediately to prevent corrosion.
- $\neg$  Wherever chrome plating is used on the products, use only warm water to clean and then dry with a soft cloth.
- ¬ Recommended to use Genuine Accessories.

## QUALITY MANAGEMENT SYSTEM - ISO 9001



"DISCLAIMER: Our every effort has been made to ensure factual accuracy, the information presented subject to changes due to requirements in different sites, markets and/ or countries. All dimensions are in mm (Tolerance ± 5 MM). Jaquar reserves the right to make the necessary amendments at any time without prior notice.
# For Installation Refer Actual Product.Last modified on 05 May 2025.